



SUPER LUMIDECK HANGER ROD CANOPIES

An All Extruded Hanger Rod Canopy Solution

The Super Lumideck hanger rod canopy is an all extruded aluminum canopy designed for high load architectural applications. Optional deck styles provide a complete solution for any design requirement. Deck profiles can be combined with differing fascias to complement any design emphasis or building requirement. The all extruded design provides a solution for both high snow drift loads and hurricane force winds.

888-273-1132 www.mapescanopies.com

Lifetime Fitness, Norcross, GA

APPLICATIONS

Retail Branding Shopping Centers Storefronts Parking Garages Historical Renovation

FEATURES

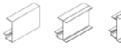
Pre-engineered High Load Capacity All Aluminum Canopy All Extruded Canopy Custom Details Custom Colors

SUPER LUMIDECK

CANOPY DETAILS



FASCIA OPTIONS



8" J





8" 10" C-C-CHANNEL CHANNEL

C- 12" C-IEL CHANNEL

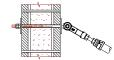
8" J WITH 4" 12" SM

8" J WITH 4" 12" SMOOTH EXTENSION FACE



WALL MOUNT DETAILS







BRICK/BLOCK WITH THRU BOLT AND COMPRESSION SLEEVE

CMU WITH THRU BOLT

8" J WITH 3"


EXTENSION

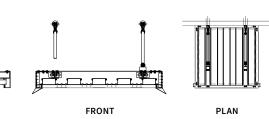


DECK OPTIONS



SECTION DETAIL







Mapes Canopies, LLC 7748 North 56th Street / Lincoln, NE 68514 888-273-1132 / 877-455-6572 fax canopy@mapes.com / www.mapescanopies.com